

Evaluation of the electrocatalytic performance of PtCo/C nanoparticles in different proportions of cobalt for oxygen reduction reaction

Kolsoom Mehrabinejad¹ Mehdi Kheirmand^{2,*} Hamid Reza Zare Mehrjardi³ Reza BehjatManesh Ardakani⁴

¹Department of chemistry, Payam Noor University (PNU), P.O. Box 19395-4697, Tehran, Iran. ²,*Associate Professor, Yasouj University, Email: <u>kheirmand@yu.ac.ir</u> ³Department of chemistry, Payam Noor University (PNU), P.O. Box 19395-4697, Tehran, Iran., Email: <u>hrzare@pnu.ac.ir</u> ⁴Department of Chemical Engineering, Faculty of Engineering, Ardakan University, P.O. Box 184, Ardakan, Iran, Email: <u>behjatmanesh@ardakan.ac.ir</u>

Article Information Article Type:

Research Article

Article History:

Received: 12 August 2023 Received in revised form 22 November 2023 Accepted: 10 Dec 2023 Published on line 25 December 2023

Keywords

nanoparticles cobalt oxygen reduction electrocatalyst

Abstract

Bimetallic nanoparticles with extremely uniform dispersion on conductive-carbon supports are very much needed to improve the kinetics of sluggish electrochemical reactions relevant to fuel cell applications. In this research, bimetallic platinumcobalt with 20% by weight of platinum on Vulcan carbon was synthesized with different proportions of cobalt to investigate the oxygen reduction reaction. Cobalt to platinum ratios of 1:2, 1:0.33, and 1:3 were prepared using the saturationregeneration method. The catalytic properties of the catalyst for the oxygen reduction reaction were studied using the electrochemical methods of cyclic voltammetry, chronoamperometry, linear potential scanning voltammetry, rotating disk electrode, and electrochemical impedance spectroscopy. The electrocatalyst made with a ratio of 1:2 PtCo/C exhibited higher ORR activity than the other catalysts tested. In addition, the number of electrons in the oxygen reduction reaction was also calculated, which followed the four electron path for a ratio of 1:2. The physicochemical results (scanning microscope spectroscopy (SEM)) showed a more suitable distribution and better active surface for the 1:2 PtCo/C catalyst, which enhanced the utility of the catalyst for ORR.

Cite this article: Mehrabinejad, K., Kheirmand, M., Zare Mehrjardi, H., BehjatManesh Ardakani, R. (2023). Evaluation of the electrocatalytic performance of PtCo/C nanoparticles in different proportions of cobalt for oxygen reduction reaction. DOI:10.22104/HFE.2023.6496.1270



© The Author(s). DOI:10.22104/HFE.2023.6496.1270

Publisher: Iranian Research Organization for Science and Technology(IROST)

Hydrogen, Fuel Cell & Energy Storage 10 (2023) 291-297

1. Introduction

Massive energy consumption and declining fossil fuels with consequent serious environmental and climate problems are severe threats to a sustainable human society. Developing efficient conversion and storage technologies to fully utilize sustainable and clean energy could be a solution for these issues and is a viable option to reduce dependence on fossil fuels and upgrade the industrial transformation [1-2]. Proton exchange membrane fuel cells (PEMFC) have received considerable attention as promising devices for portable and transport applications due to their high energy density, relatively low operating temperature, and minimal corrosion problems [3-5]. Improving the kinetics of electrochemical reactions, especially the sluggish cathodic oxygen reduction reaction (ORR), is crucial to improving the efficiency of fuel cell-based energy devices. It was reported that the energy consumption associated with ORR is about four times the magnitude of the anodic electrochemical hydrogen oxidation reaction (HOR) and the methanol oxidation reaction (MOR) [6]. Platinum (Pt) is a critical element in making electrocatalysts for oxygen reduction reaction (ORR), which occurs at the cathode of polymer electrolyte membrane fuel cells (PEMFCs) [7-10]. Pt particle agglomeration leads to a reduction in the electrocatalyst surface area and a consecutive decrease in the catalytic activity. Various binary and ternary Pt-based alloy nanoparticles on high surface area supports have been studied to obtain higher Pt mass activity [11-13]. One strategy to enhance the ORR activity and decrease the noble metal loading is to alloy Pt with another transition metal M (e.g., Fe, Co, Ni, Cu, and Mo) [14-19]. Accordingly, many researchers have explored low-platinum-containing bimetallics as well as ternary catalysts. For example, Li et al. have provided a three-step electrodeposition strategy for fabricating binary PteNi and PteCo and ternary PtNiCo alloys as ORR electrocatalysts [20].

Huang et al. designed a custom-structured nanocatalyst (PtCo@Gnp) to encapsulate PtCo NPs with graphene nanopockets (Gnp), which exhibited good electrochemical accessibility and durability under a low platinum group metal loading of 0.070 mgPGM cm ⁻² by employing Pd-Ni/C and Fe-Ni-Co/C catalysts in the anode and cathode sides of the DGFC, respectively [21]. They produced a maximum power density (MPD) of 38 mW cm⁻² at room temperature. Mohammad Zhiani et al. [22] used a trinary alloy of non-noble metals (Fe, Ni, and Co) for the first time as the anode electro-catalyst for the glucose oxidation reaction in an alkaline half-cell and DGFC. They investigated the electro-catalytic activity of Fe-Ni-Co/C and Pd/C in the half-cell using cyclic voltammetry (CV) and chronoamperometry (CA) techniques. Then, anode electrodes were made by Fe-Ni-Co/C and Pd/C electro-catalysts successfully employed in alkaline passive air-breathing DGFCs. Polarization curves and EIS response of DGFC equipped with Fe-Ni-Co/C were evaluated and compared with DGFC containing Pd/C as an anode electrocatalyst [22]. In this research, in order to increase the surface-to-volume ratio of platinum and their nucleation and to make the size of platinum particles smaller, cobalt-to-platinum ratios of 1:2, 0.33, 1:3 were used to evaluate the oxygen reduction reaction. Reducing the particle size was not necessarily expected to lead to an increase in platinum productivity. Therefore, the above ratios were evaluated and investigated.


2. Experimental

First, 0.2 g of Vulcan carbon pre-modified with nitric acid, 0.21 g of trisodium citrate, and 0.045 g of Co $(NO_3).6H_2O$ salt were added to 80 ml of water and ethanol, then homogenized for 30 minutes in an ultrasonic device. Then, 18.56 ml of NaBH₄ solution and 0.02 M were added drop by drop over two hours.

The solution was added while stirring and stirred for another 10 hours. After that, 1.24 ml of $0.001 \text{M H}_2\text{Pt-}\text{Cl}_6.6\text{H}_2\text{O}$ salt was added drop by drop to the solution. After filtering and washing several times with water and ethanol, the sediment obtained was dried for 24 hours in a desiccator under vacuum [23].


3. Results and discussion

Figure 1 shows the SEM image of the platinum nanoparticles on carbon black powder with different proportions of cobalt and Co/C electrocatalyst. It can be seen that the Pt nanoparticles with a diameter of about 500 nm are distributed almost homogeneously.




View Relit 2.880 µm Det Interam 500 nm SEM MAR 50.00 ki Daterming 02/06/16

PtCo/C 1:2



New Mark 15.00 Key YOU STAND MARK STOLEN STOLEN. STOLEN STOL

PtCo/C 1:3



HORT



Co/C

Fig. 1. SEM images of PtCo nanoparticles supported on carbon. black powder with different proportions of cobalt and Co/C electrocatalyst.

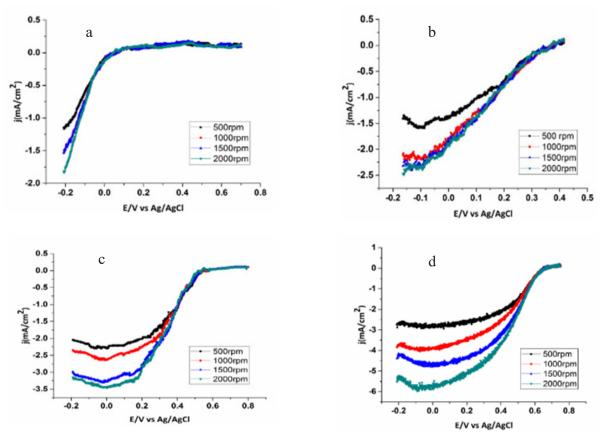


Fig. 2. Oxygen reduction voltammograms for Co/C electrocatalyst and PtCo/C electrocatalyst with different cobalt ratios.

The RDE voltammetric results for the Co/C electrocatalyst in Figure 2a show that the limiting current had little dependence on the change in rotation speed and penetration, and the speed increase from 500 rpm to 2000 rpm decreased the rotation speed and penetration from -1.14 to -1.82 mA/cm². Figure 2b shows the PtCo/C electrocatalyst with a ratio of 1:0.33 cobalt to platinum. As can be seen, the limiting current density at the speed of 500 to 2000 rpm increased from -1.41 to -2.47 mA/cm^2 , but from 1000 to 2000 rpm, the flow changes with penetration decreased. The RDE voltammetry results for the PtCo/C electrocatalyst with a ratio of 1:3 cobalt to platinum shown in Figure c2 show that the limiting current increased from -2.04 to - 3.15 mA/cm^2 at the speed of 500 rpm to 2000 rpm. The RDE voltammetric results for the PtCo/C electrocatalyst with 1:2 ratio of cobalt to platinum shown in Figure d2 show that the limiting current increased

from -2	.74 to	-5.51	mA/cm ²	at the	speed	ot	500	to
2000 rpi	m.							

Table 1. Voltammetry with Rotating Disk Electrode

Electrocatalyst	$-J(mA/cm^2)(mg_{pt}.cm^{-2})^{-1})$				
PtCo/C 1:2	6.41				
PtCo/C 1:3	3.66				
PtCo/C 1:0.33	2.87				
Co/C	2.12				

According to the results obtained from RDE voltammetry, the PtCo/C electrocatalyst with a ratio of 1:2 showed the highest limiting current density.

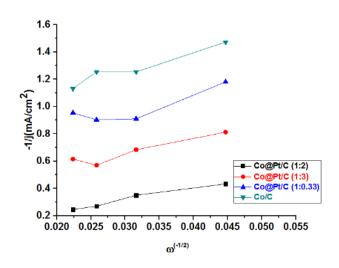


Fig. 3. Kottky-Lewich curves obtained from the voltammetry results on the rotating disk electrode in 0.5 M sulfuric acid and oxygen atmosphere at ambient temperature.

To investigate the kinetics of the oxygen reduction reaction and obtain the number of electrons of the exchanged reaction, the RDE results were drawn as a 1/j diagram in terms of ∞ ^(-1.2). According to the RDE voltammetric results, the amount of exchanged electrons during the oxygen reduction reaction for the Pt-Co/C electrocatalyst with a ratio of 1:2 is 3.45, so the mechanism has proceeded through the four-electron

pathway. The number of electrons in the PtCo/C (1:3) electrocatalyst is 2.88. The oxygen reduction reaction has proceeded from both 4-electron and 2-electron paths; that is, there is a parallel path from both paths. For the PtCo/C (1:0.33) electrocatalyst, the electron value is 2.56, which indicates a parallel reaction path. The value of the exchanged electron for the Co/C electrocatalyst was 2.11, indicating that the reaction proceeded through the two-electron pathway.

Table 2. Results of the Kottky-Levich Analysis

Electrocatalyst	The number of electrons exchanged in oxygen reduction (per oxygen molecule)
PtCo/C 1:2	3.45
PtCo/C 1:3	2.88
PtCo/C 1:0.33	2.56
Co/C	2.11

The number of electrons obtained from the slope of the Kottky-Levich diagram is given in Table 2.

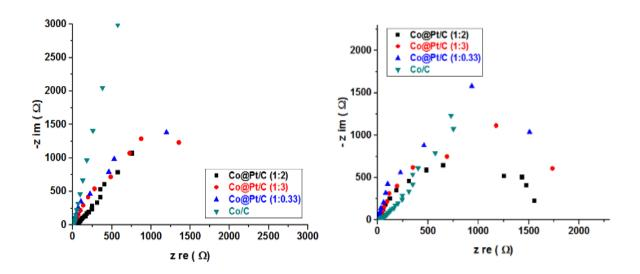


Fig. 4. Comparison of Nyquist curves of different electrodes, at 0 and 0.2 V voltages for oxygen reduction reaction.

According to Figure 4, as the diameter of the semicircle of the PtCo/C electrode with a ratio of 1:2 to the Co/C electrode increases, the charge transfer resistance decreases. The electrode with a ratio of 1:2 showed the lowest load transfer resistance at this voltage.

Conclusion

To achieve higher particle density, lower resistance, and less use of electrocatalyst for the oxygen reduction reaction in an acidic environment, this study investigated a bimetallic structure of platinum using an inexpensive bimetal as the core for oxygen reduction reaction in an acidic environment. In the synthesis of platinum nanoparticles, the effect of the amount of metal used (cobalt) was taken into consideration. Considering that cobalt metal in tin also plays the role of a weak reducer, the possibility of synthesizing smaller-sized platinum nanoparticles was far from expected. The results of the voltammetry test with the rotating disk electrode also indicated that the current density increases with the increasing speed of the electrode rotation. The results of the Hotkey-Lewich analysis showed that the number of exchanged electrons for the electrocatalyst with a ratio of 1:2 had the highest value, and according to the lower charge transfer resistance obtained from the impedance results, it can be deduced that the electrocatalyst synthesized with a ratio of 1:2 Cobalt to platinum was the most effective and showed the highest electrocatalytic activity.

References

 Huang L, Zaman Sh, Xinlong T, Zhitong, Wensheng F, and Bao Yu, "Advanced Platinum-Based Oxygen Reduction Electrocatalysts for Fuel Cells", Acc. Chem. Res, 2021, 54: 311.

- [2] Wang R, Jiang G, Zhong Li, Chen Li., "Relating catalysis between fuel cell and metal-air batteries", Matte, 2020, 2: 32.
- [3] Kheirmand, M., Rastegari-fard, F. (2014).
 "Oxygen reduction reaction on Pt/C at the presence of super paramagnetic of Fe3O4 nanoparticles for PEMFCs", Hydrogen, Fuel Cell & Energy Storage, 1(1), pp. 41-46. doi: 10.22104/ijhfc.2014.11
- [4] Siahrostami S, Verdaguer-Casadevall A, Karamad Deiana M, Malacrida P, Escribano B., "Enabling direct H₂O₂ production through rational electrocatalyst design", Nature Materials, 2013, 12: 1137.
- [5] Zhang N, Zhou T, Lin Y, Zhong C, Wang W, Jiao Q, Yuan R, TianY, Chu W, Xie Y., "High-density planar-like Fe2N6 structure catalyzes efficient oxygen reduction", Matter, 2020, 3: 509.
- [6] Leontyev I N, Guterman V E, Pakhoova, E B, Timoshenko P E, Guterman A V., "XRD and electrochemical investigation of particle size effects in platinum cobalt cathode electro catalysts for oxygen reduction", Journal of Alloys and Compounds, 2010, 500: 241.
- [7] Debe M K., "Electrocatalyst approaches and challenges for automotive fuel cells", Nature, 2012, 486:43.
- [8] Yang J Wu., " Platinum-based oxygen reduction electrocatalysts", Acc. Chem. Res, 2013, 46: 1848.
- [9] Shao M, Chang Q, Dodelet P, Regis C., "Recent advances in electrocatalysts for oxygen reduction reaction", Chem. Rev. 116 (2016) 3594-3657
- [10] Shiju N. R, & Guliants V. V., "Recent develop-

ments in catalysis using nanostructured materials, Applied Catalysis, 2009, 356: 1.

- [11] Marković N. M, & Ross P. N., "Surface science studies of model fuel cell electrocatalysts",Surface Science Reports, 2002, 45:117.
- [12] Paulus UA, Wokaun A, Scherer GG, Schmidt TG, Stamenkovi V, Radmilovic V, et al., "Oxygen reduc, tion on carbon-supported PteNi and PteCo alloy catalyst", J Phys Chem B, 2002,106: 4181.
- [13] Zhdanov V. P, & Kasemo B., "Kinetics of electrochemical O2 reduction on Pt",Electrochemistry communications, 2006, 8: 1132.
- [14] Cho S. J, Neo C. Y, Mei X, & Ouyang J., "Kinetics of electrochemical O^Y reduction on Pt",.
 Electrochimica Acta, 2012, 85: 16
- [15] Shi Z, Zhang J, Liu Z. S, Wang H, & Wilkinson D. P., "Current status of ab initio quantum chemistry study for oxygen electroreduction on fuel cell catalysts", Electrochimica Acta, 2006, 51: 1905.
- [16] Mukerjee S, Srinivasan S, Soriaga MP, Breen Mc., "Role of structural and electronic properties of Pt and Pt alloys on electrocatalysis of oxygen reduction", J Electrochem Soc, 1995; 142: 1409.
- [17] Seo A, Lee J, Han K, Kim H., "Performance and stability of Pt-based ternary alloy catalysts for PEMFC", Electrochim Acta, 2006, 52: 1603.
- [18] Stamenkovic V, Mun B S., Mayrhofer K J J, Ross P N, Markovic N M., Rossmeisl J, Greeley J, Nørskov J K., "Changing the activity of electrocatalysts for oxygen reduction by tuning the surface electronic structure", Angew Chem Int Ed, 2006, 118: 2963.
- [19] Strasser S, Koh, T, Anniyev J, Greeley K, More

C Yu, Liu Z, S Kaya, Nordlund D, Ogasawara H, Toney M F, Nilsson A., "Lattice-strain control of the activity in dealloyed core shell fuel cell catalysts", Nat Chem, 2010, 2: 454.

- [20] Wu D, Shen X, Pan Y, Yao L, Peng Z., "Platinum alloy catalysts for oxygen reduction reaction: Advances, challenges and perspectives ", Chem Nano Mat, 2019, 6: 32.
- [21] Huang Y, Zhao Z, Liu Z, Zhang A, Yan X., Xue W, Peng B, Xin H, Pan X., Duan X., "Biomedical polymers: synthesis, properties, and applications", Nat Nanotechnol, 2022, 17: 96.
- [22] Zhiani M, Abedini A, Majidi S., "Comparison of electro-catalytic activity of Fe-Ni-Co/C and Pd/C nanoparticles for glucose electro-oxidation in alkaline half-cell and direct glucose fuel cell", Electrocatalysis, 2018, 1:1.
- [23] Xing, W., Yin, G., & Zhang, J. Rotating Electrode Methods and Oxygen Reduction Electrocatalysts. Elsevier, 2014.